
The Ultimate Medical School Admissions Guide: A Comprehensive Resource for Aspiring Doctors

Applying to medical school is a complex and challenging process, but it is also one of the most rewarding experiences you can have. The medical school admissions process is designed to identify those applicants who have the academic abilities, personal qualities, and professional skills necessary to be successful in medical school and the medical profession.



The Medical School Admissions Guide: A Harvard MD's Week-by-Week Admissions Handbook, 2nd Edition

by Suzanne M. Miller

★★★★★ 4.5 out of 5
Language : English
File size : 736 KB
Text-to-Speech : Enabled
Screen Reader : Supported
Enhanced typesetting : Enabled
Print length : 258 pages



: Enabled

This guide will provide you with everything you need to know to navigate the complex process of applying to and gaining admission to medical school.

Chapter 1: Getting Started

Lendina

The first step in applying to medical school is to gather your prerequisites. These are the courses that you will need to complete before you can apply to medical school. The specific prerequisites vary from school to school, but they typically include:

- Biology
- Chemistry
- Physics
- English
- Math

You can find a list of the specific prerequisites for each medical school on the school's website.

Once you have completed your prerequisites, you can begin the application process. The first step is to take the Medical College Admission Test (MCAT). The MCAT is a standardized test that is used to assess your academic skills and knowledge.

The MCAT is a challenging test, but it is also one of the most important factors in the medical school admissions process. Your MCAT score will be used to determine your eligibility for admission to medical school and your scholarship eligibility.

After you have taken the MCAT, you will need to submit your application to the medical schools of your choice. The application process typically involves submitting your transcripts, MCAT scores, personal statement, and letters of recommendation.

Chapter 2: The Personal Statement

The personal statement is an important part of your medical school application. It is an opportunity for you to tell the admissions committee who you are, what your motivations are, and why you want to be a doctor.

Your personal statement should be well-written and engaging. It should be clear and concise, and it should highlight your strengths and accomplishments.

Here are some tips for writing a successful personal statement:

- Start by brainstorming your ideas.
- Write a rough draft.
- Get feedback from others.
- Revise and edit your personal statement.

Chapter 3: The Letters of Recommendation

Letters of recommendation are another important part of your medical school application. They provide the admissions committee with an outside perspective on your character and abilities.

You should ask for letters of recommendation from people who know you well and can speak to your academic abilities, personal qualities, and professional skills.

Here are some tips for getting strong letters of recommendation:

Choose your recommenders carefully.

- Give your recommenders plenty of time to write your letters.
- Provide your recommenders with a copy of your personal statement.
- Thank your recommenders for their support.

Chapter 4: The Interview

If you are selected for an interview, it is important to be prepared. The interview is an opportunity for you to meet the admissions committee and learn more about the medical school.

Here are some tips for preparing for your medical school interview:

- Research the medical school.
- Practice answering common interview questions.
- Dress professionally.
- Be yourself and be confident.


Chapter 5: The Decision

After you have submitted your application and completed your interviews, you will need to wait for the admissions committee to make a decision.

The admissions committee will consider your academic record, MCAT scores, personal statement, letters of recommendation, and interview performance when making their decision.

If you are accepted to medical school, you will need to decide whether to attend. This is a big decision, and it is important to consider all of your options before making a choice.

We hope this guide has provided you with everything you need to know about the medical school admissions process. Please feel free to contact us if you have any questions.



The Medical School Admissions Guide: A Harvard MD's Week-by-Week Admissions Handbook, 2nd Edition

by Suzanne M. Miller

★★★★★ 4.5 out of 5

Language : English

File size : 736 KB

Text-to-Speech : Enabled


Screen Reader : Supported

Enhanced typesetting: Enabled

Print length : 258 pages

Lending : Enabled





Ceoe Test Practice Questions Exam Review For The Certification Examinations For

The Ceoe exam is a certification exam for the Certified Energy Optimization Engineer (Ceoe) credential. The Ceoe credential is offered by the Association of Energy...



Spot the Difference Mazes, Math Mazes, Word Puzzles, and Find the Shadow Matching: A Journey of Cognitive Development

Puzzle-solving activities have become integral to education and entertainment, captivating individuals of all ages. Among the numerous puzzle types, Spot the...